Filters & Purifiers

PUR-Gas[™] In-Line Purifier Systems





Easy to replace. No tools required. No contamination.

Description

The PUR-Gas™ Purifier product line has been expanded to offer a range of high-performance gas purification products in the traditional "In-Line" (trap) design that is commonly utilized for point-of-use purification within the laboratory environment. The "In-Line" purifier configuration allows the purifier to be installed easily into your gas delivery lines* or mounted on the wall with mounting clips if bench-top space is limited. The unique "End Connectors" allow you to remove the spent purifier without tools and install a replacement in just seconds. During replacement of the purifiers, check valves within the "End Connectors" automatically seal the gas delivery lines to the atmosphere, eliminating diffusion of potential contaminants into the gas stream and maintaining existing gas purity. Similar to the PUR-Gas™ Cartridge Purifier Systems, the PUR-Gas™ "In-Line" Purifiers provide superior contaminant removal to produce 99.9999% purity.

*most purifier positions require no additional support

Purifier Cartridge Capacity

Applications

- Point-of-use purification of all gases utilized with the operation of an FID equipped GC.
- Ideal for purification of carrier gases used with GC/MS, ECD, PID and NPD detectors.
- Removal of hydrocarbons and moisture from FID fuel gases.
- Purification of Nitrogen for LC/MS instruments.

Design Features/Components

- End Connectors eliminate "tools" typically required to install purifier replacements.
- Replacement purifiers can be installed within seconds, minimizing instrument downtime.
- Check valves integral to "End Connectors" prevent introduction of contaminants into gas delivery lines.
- Removal of hydrocarbons, oxygen and moisture can be performed within a single purifier filter.
- Visual "End Point" Indicator available for Moisture and Oxygen breakthrough optimizes purifier performance and signals time for replacement.

Specifications

Maximum Operating Pressure:	160 psig
Maximum Flow Rate:	25 L/min
Housing Material:	Stainless Steel (std all models)
C C	Glass w/Polycarbonate Casing
	(Indicating model only)
Dimensions:	Standard Models
	1.26" dia x 7.9" L (w/o End Connectors)
	1.26" dia x 10" L (with End Connectors)
End Connectors:	1/8" compression, Brass or Stainless
	Steel
	1/4" compression, Brass or Stainless
	Steel
Weight:	2.65 lbs (Standard Models)
-	

PUR-Gas™	Gas	Carrier	Visual	H ₂ O	02	Hydrocarbon	Estimated
In-Line Model	Purity (outlet)	Gas	Indicator	Capacity (gr.)	Capacity (ml.)	Capacity# (gr.)	Life Span
Moisture Trap	> 6.0	He/N₂/Ar	No	21	N.A.	N.A.	> 2 years
		H ₂					
		Air					
Oxygen Trap	> 6.0	He/N₂/Ar	No	N.A.	450	N.A.	> 2 years
		H ₂					
Hydrocarbon Trap	> 6.0	He/N ₂ /Ar	No	N.A.	N.A.	36	> 2 years
		H ₂					
		Air					
Combi Trap	> 6.0	He/N₂/Ar	No	10	225	N.A.	> 2 year
(oxygen + moisture)		H ₂					
Combi Indicating Trap	> 6.0	He/N ₂ /Ar	Yes	3	65	N.A.	> 2 year
(oxygen + moisture)		H ₂					
Triple Trap	> 6.0	He/N ₂ /Ar	No	6	150	12	> 2 year
(moisture + oxygen		H ₂					
+ hydrocarbons)							
Triple Indicating Trap	> 6.0	He/N ₂ /Ar	Yes	2	32	1.5	> 1 year
(moisture + oxygen		H ₂					
+ hydrocarbons)							

as n-butane

www.mathesongas.com

338 **PUR-Gas[™] In-Line Purifier Systems** (continued)

In-Line Purifier Selection and Application Configurations (refer to Selection Chart & Application Diagram below)

A clean gas delivered to your analytical instrument supports the ability to produce consistent and reliable results. This also helps to lengthen column life and minimize background detector "noise." Selecting the proper PUR-Gas[™] In-Line Purifiers for your gas application ensures protecting your analytical instruments from exposure to harmful contaminants, which can negatively affect the accuracy of the data and create operating problems. Purifier capacity is a measure of the amount of contaminant a purifier will remove prior to reaching its saturation point; which depends on the adsorbent's performance and volume within the purifier. Ideally, purifiers need to be replaced before they become fully saturated. Purifier replacements are made by either replacing them at predetermined time intervals or by some form of visual indication if the purifier has this feature.

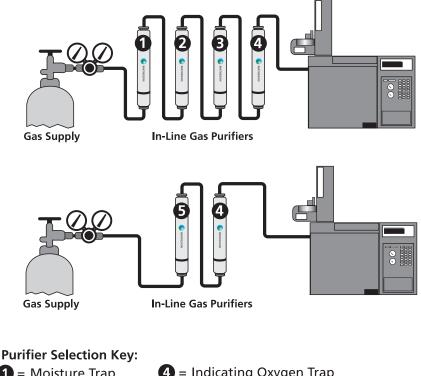
All gas purifiers should be installed in the "vertical" position to optimize contaminant removal and prevent channeling. "Channeling" occurs when a purifier is installed in the horizontal position and there is potential for the adsorbent material to settle within the purifier housing and the gas stream then tends to pass over the adsorbent material rather than through it; thus lowering the contaminant removal efficiency of the purifier.


Matheson offers several models ideally suited to serve a variety of analytical applications. Use the Selection Chart and Application Diagram below to determine which purifier models are best suited to your application. If you need assistance in selecting a purifier for your application, please call a Matheson Equipment Customer Service Representative at 800-828-4313.

Gas Purifier Selection Chart

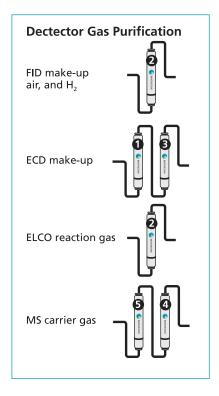
Analytical Instrument/System Type Dete		Gas Stream	Recommended PUR-Gas™ Purifier	
Capillary Column GC	ALL	Carrier Gas	Triple; Moisture, Oxygen and Hydrocarbon	
	FID	Make-Up	Hydrocarbon	
	FID	Air	Moisture and Hydrocarbon	
	FID	Hydrogen	Moisture and Hydrocarbon	
	ECD	Make-Up	Triple; Moisture, Oxygen and Hydrocarbon	
	ELCD	Reaction Gas	Hydrocarbon	
Packed Column GC	ALL	Carrier Gas	Triple; Moisture, Oxygen and Hydrocarbon	

Application Diagram Carrier and FID Gas Purification





- 2 = Hydrocarbon Trap
- = Oxygen Trap
- 4 = Indicating Oxygen Trap
- **5** = Combination Trap for moisture, oxygen, and hydrocarbon removal



www.mathesongas.com

PUR-Gas[™] In-Line Purifier Systems (continued)

Install and Replace Traps

without Tools and in Seconds!

Align End Connector into Purifier

Screw to Tighten



STANDARD IN-LINE "TRAP" Models			
Model No.	Description		
SEQPURILMT1	PUR-Gas In-Line Moisture (H ₂ O) Trap		
SEQPURILOT1	PUR-Gas In-Line Oxygen (O₂) Trap		
SEQPURILHT1	PUR-Gas In-Line Hydrocarbon (HC) Trap		
SEQPURILOMT1	PUR-Gas In-Line Combi Oxygen/Moisture Trap		
SEQPURILIOMT1	PUR-Gas In-Line Combi Oxygen/Moisture Trap w/ Indicator for both O ₂ and H ₂ O		
SEQPURILTRT1	PUR-Gas In-Line Triple Oxygen/Moisture/HC Trap		
SEQPURILITRT1	PUR-Gas "Breakthrough" In-Line (He filled) Triple Oxygen/Moisture/HC Indicator*		
SEQPURILTRT2	PUR-Gas In-Line Triple Oxygen/Moisture/HC Trap (He filled)		

* "Indicating" Traps provide visual indication for determining the optimum time for replacement and maximizing operating effectiveness. (a) The housing for the **"Indicating"** In-Line Triple Trap is made from glass encased with a polycarbonate coating; all other in-line trap housings are stainless steel material and are "Non-Indicating." (b) The term **"He filled"** applies to those specific traps that have been purged and filled internally with helium gas; all remaining trap models are filled with argon gas and should be purged after installation.

LIND-IO-LIND	D Tube connectors (T Set required for each m-Line ranner parchased)	
Model No.	Description	
SEQPURILCBR2	1/8" Brass In-Line Connector (set of 2)	
SEQPURILCBR4	1/4" Brass In-Line Connector (set of 2)	
SEQPURILCSS2	1/8" Stainless Steel In-Line Connector (set of 2)	
SEQPURILCSS4	1/4" Stainless Steel In-Line Connector (set of 2)	
SEQPURILDTCSS	4 1/4" Stainless Steel SERIES In-Line Connector (qty 1)**	

"END-to-END" Tube Connectors ('1' Set required for each In-Line Purifier purchased)

The **"SERIES" In-Line Connector is a single connector ONLY used for connecting '2' or more traps in a direct END-to-END series installation arrangement where it is desired to have gas flow from one trap immediately (sequentially) into a second (or even third) trap connected in "SERIES" with the first trap.

OPTIONAL & REPLACEMENT Parts

Model No.	Description
SEQPURILWMC4	Wall-Mount Clamp Set (for Standard Models)
SEQPURILORS10	Spare O-Ring Set for In-Line Connectors (pkg of 10)

PRODUCT APPLICATION RECOMMENDATIONS:

- 1. END-to-END Connectors are primarily intended for use with stainless steel and brass tubing; connections to plastic tubing can be made; however, it is recommended that a metal insert be utilized at each inlet/outlet connection point where plastic tubing connections are required.
- 2. The proper installation orientation for all purifiers is in the "vertical" position.
- 3. Mounting screws for Wall-Mount Clamp's are not included.



Inline Purifier with Stainless Steel Housing



1/8" or 1/4" Fittings on End Connectors



In-Line Triple Purifier with Visual Indication



In-Line Purifier with Wall-Mount Clips

